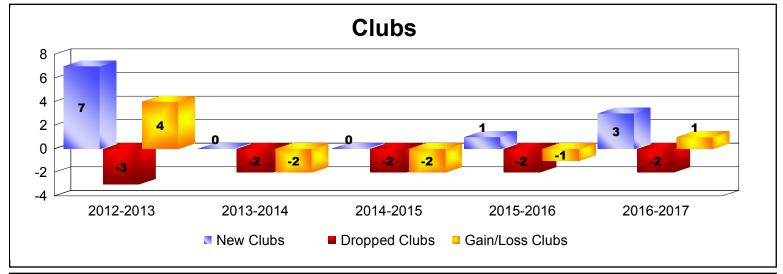
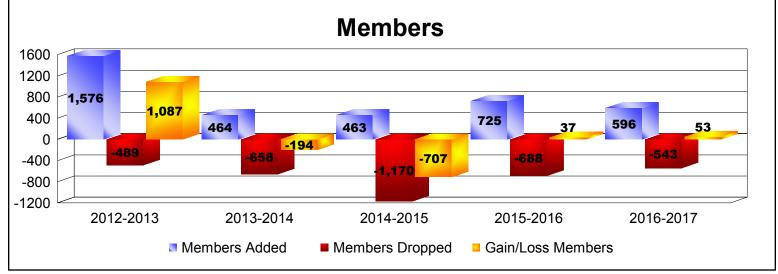
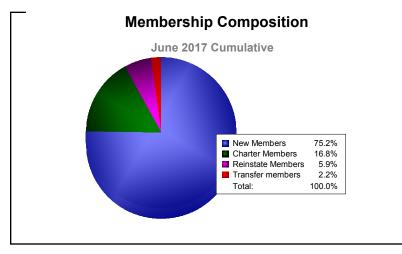
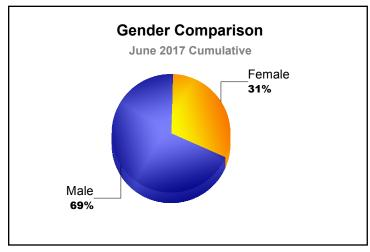
District 300 G1 As of June 2017 Cumulative

Year	New Clubs	Dropped Clubs	Gain/ Loss Clubs	New Members	Charter Members	Reinstate Members	Transfer Members	Total Member Added	Total Members Dropped	Gain/ Loss Members
2012-2013	7	-3	4	1311	202	56	7	1576	-489	1087
2013-2014	0	-2	-2	410	3	44	7	464	-658	-194
2014-2015	0	-2	-2	385	7	57	14	463	-1170	-707
2015-2016	1	-2	-1	668	28	23	6	725	-688	37
2016-2017	3	-2	1	448	100	35	13	596	-543	53
Average	2	-2	0	644	68	43	9	765	-710	55









MBR0065 Page 1 of 1 7/21/2017 12:50:48PM